

MonoDec

The light and robust slab formwork






Slab Formwork with Aluminium Facing

MonoDec

The recommended spacing with MEVA EuMax Props is 200 cm x 165 cm. The lightweight slab formwork system with aluminum facing is a very cost-effective solution for your formwork project. It is flexible for any building geometry and provides high quality concrete finish for beams and slabs.







Compatible with any shoring tower system

MonoDec & Shoring towers


MonoDec panels and beam lengths are available for every shoring system. MEVA32, for instance, is a versatile yet simple system capable of handling virtually any project. The lightweight aluminum frame has a total load capacity of 142 kN (32kips). The high load means fewer frames are required, saving labour, time, equipment and space on site.



MonoDec can be adapted to any spacing. The footprint of MEVA32 ranges from 122 x 122 cm up to 244 x 244 cm (4' x 4' up to 8' x 8').



▲ meva



Adaptable

MonoDec & Scaffolding

Easy construction with any shoring system to achieve the required heights.

MonoDec's panel and beam lengths can be adapted to the spacing of the shoring tower.



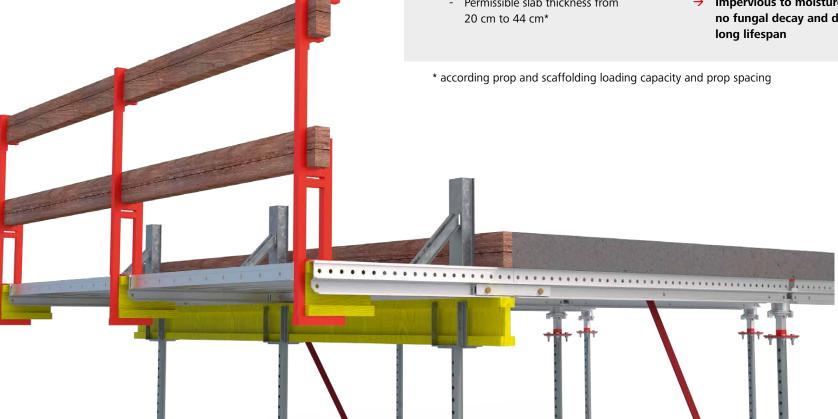
Aluminium Slab System

MonoDec Slab Solution

Simply smart

- → Fast adaptation to any building layouts
 - Standard Panel width: 50 cm
- → Easy assembly by hand no crane required
 - Weight (Panels): 19.56 kg/m²
- → Drop head allows for early stripping, thus material savings of up to 40%
- → High capacity
 - Permissible slab thickness from


- → Durable, lightweight, superior and consistent concrete finish
 - MonoDec is 100 % recyclable and environment-friendly
- → Easy to clean with high-pressure and reduced concrete adhesion
- → Fast and simple assembly
 - Panel profile 63.5 mm
- → Impervious to moisture; no corrosion, no fungal decay and durable and

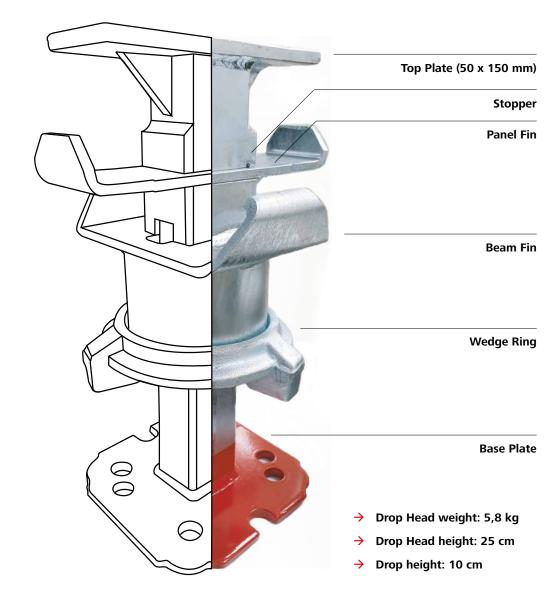


Aluminium Slab System

MonoDec Components

The MonoDec Drop Head allows an early stripping procedure by removal of the Primary Beams and Panels without losing the slab support. The standard width of the MonoDec elements is 50 cm, any length can be produced on request.





Aluminium Slab System

MonoDec Components

MEVA EuMax Props

Complies with European Standard EN 1065, class D and E. The admissible load capacity is 20 kN and 30 kN at all extensions.



Extension holes for joint bar and connection drop head holes

Fork Head connection holes

MonoDec Primary Beam 150, depth 125 mm MonoDec Primary Beam 170, depth 125 mm MonoDec Primary Beam 200, depth 125 mm

| Sample | Width 15 cm | |
|----------------|----------------------|---|
| Length [cm] | For Primary Beam 150 | • |
| | For Primary Beam 170 | |
| | For Primary Beam 200 | • |




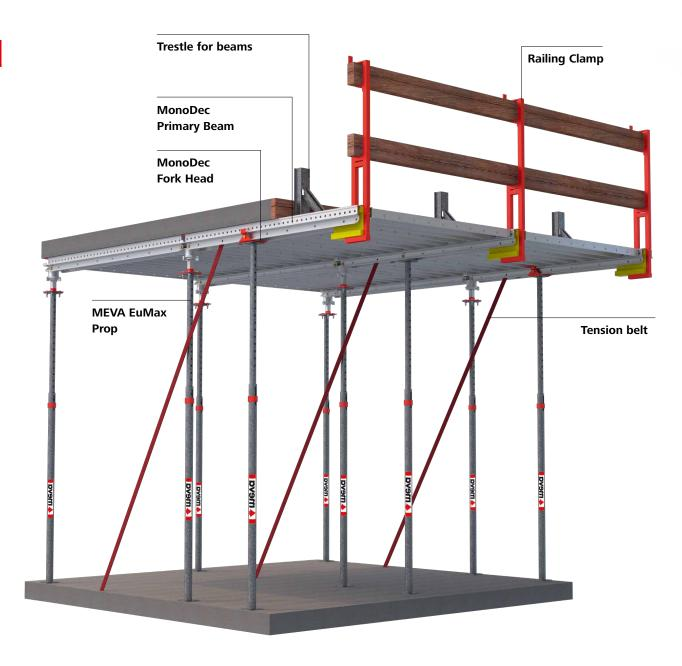


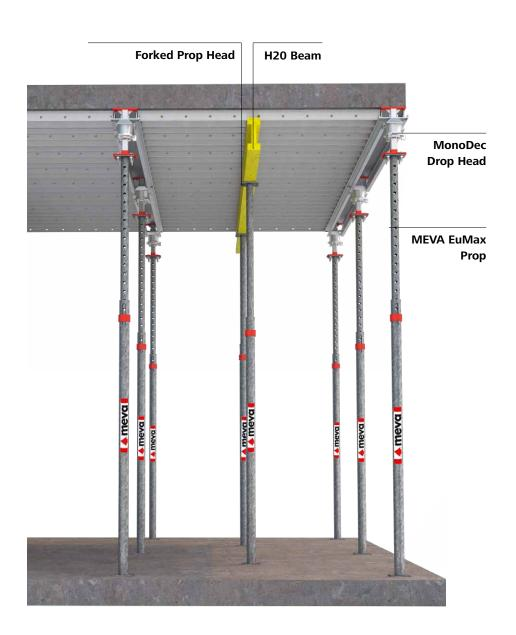
Different Solutions

MonoDec Fork Head

- → Supports MonoDec
 - Primary Beams in cantilever areas
- **→** Supports Primary Beams
 - at intermediate points when reinforcement is needed
- **→** Secures the position of the panel







Shoring

Functional with any Slab Thickness

Reinforcement with an intermediate row of H20 Beams and MEVA EuMax Props when the slab thickness exceeds 20 cm.

Allowable slab thickness [cm]

| | Prop Spacing [cm] | | | |
|---------------------------------|-------------------|-----------|------------|-----------|
| | 150 x 165 | 200 x 165 | 200 x 165* | 170 x 170 |
| With prop capacity 20 kN | 25 | 17 | 36 | 20 |
| With prop capacity 30 kN | 40 | 20 | 43 | 33 |
| With scaffolding capacity 40 kN | 44 | 20 | 43 | 36 |

^{*} With intermediate support under the panels



Typical Details

Slab Edges



Joint Bar

Connection between primary beams for cantilever.

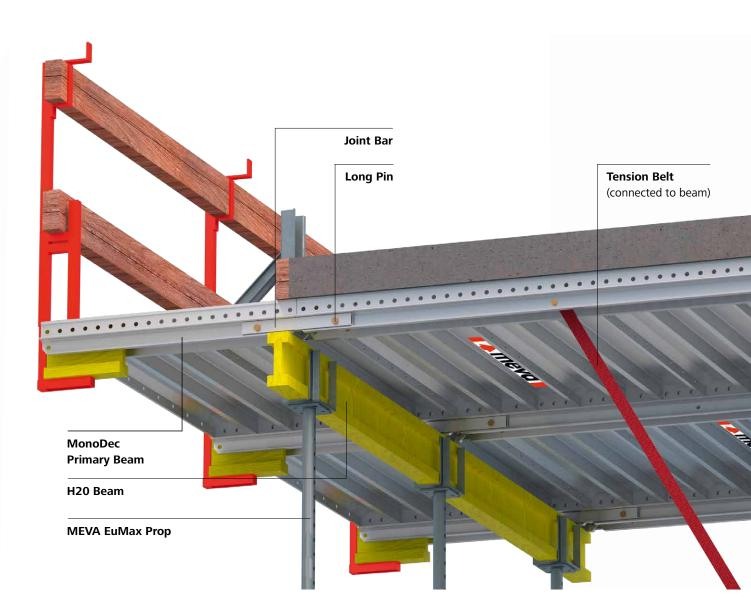


Long Pin

Extension of the primary beam, if required.

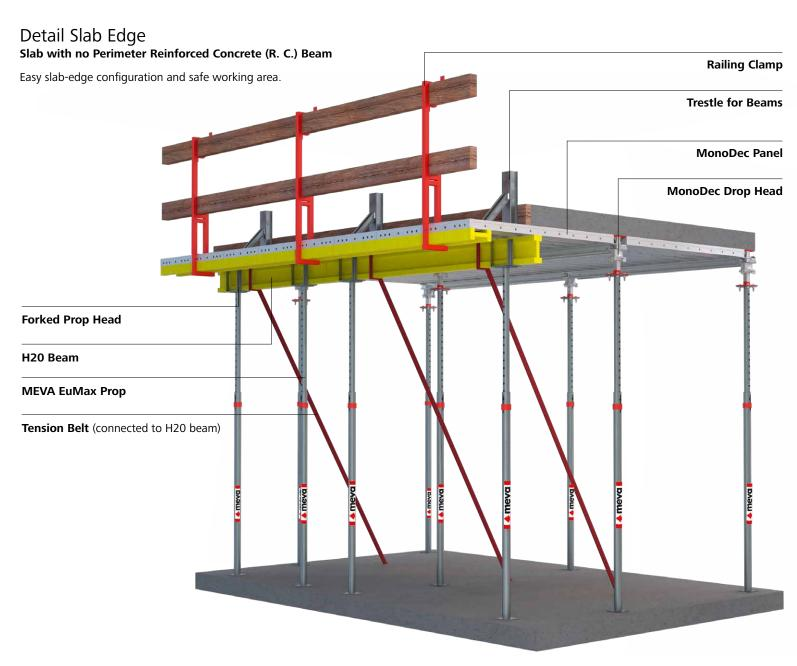
Detail Slab Edge Flat Plate Slab with no Perimeter Reinforced Concrete (R. C.) Beam

Possibility to extend the MonoDec Primary Beam using Joint Bar



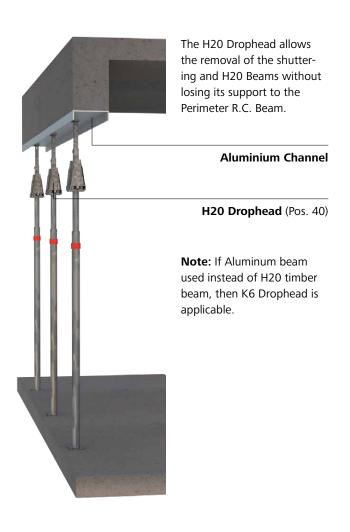


Slab Edges



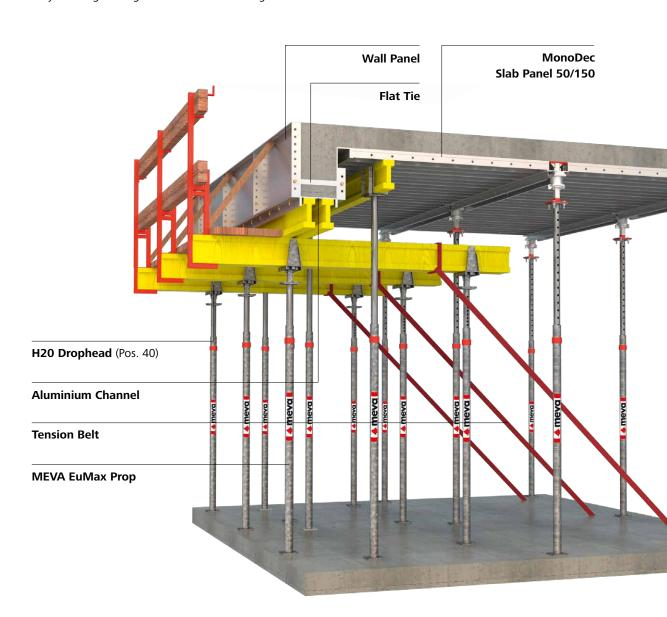


Beams



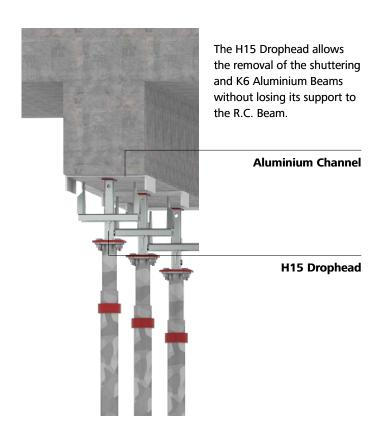
Detail Reinforced Concrete (R. C.) Perimeter Beam Assembly with MEVA EuMax Props

Easy slab-edge configuration and safe working area.

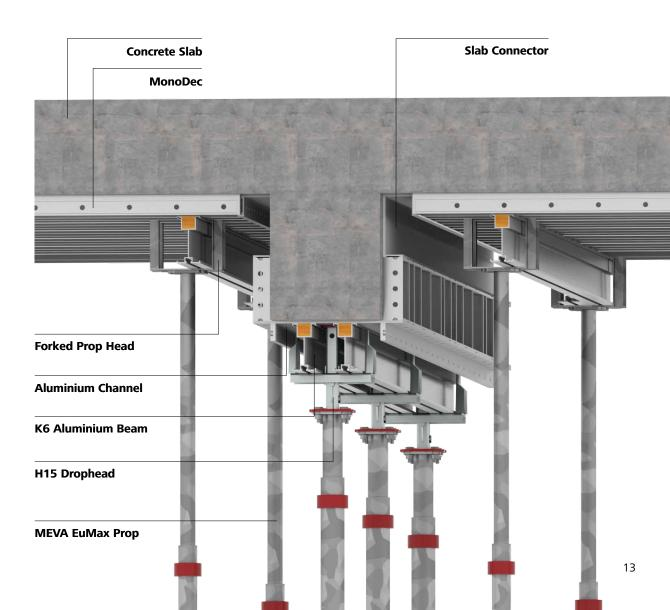




Beams



Reinforced Concrete (R.C.) Beam Assembly with H15 drophead and K6 Aluminium Beams




Beams

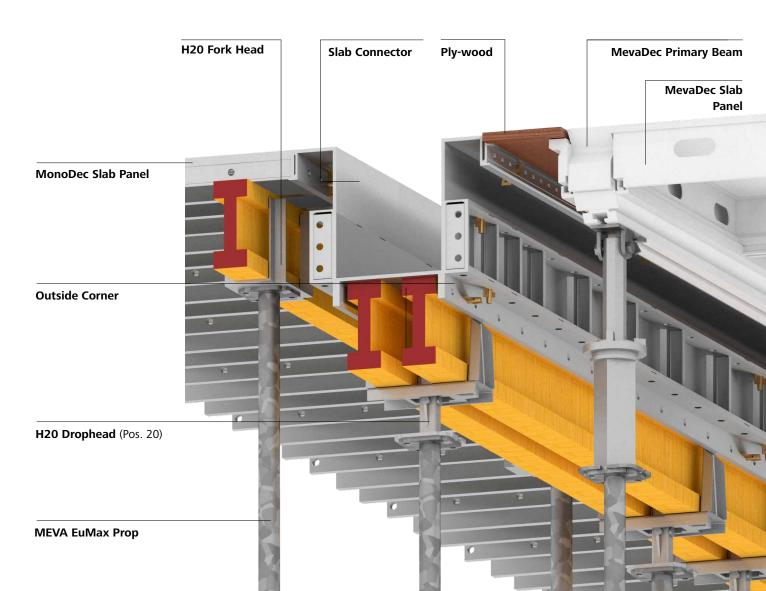


The Drop Head H20 Drophead allows the removal of the shuttering and H20 Beams without losing its support to the R.C. Beam.

Note: If Aluminum beam used instead of H20 timber beam, then K6 Drophead is applicable.

R.C. Beam Detail with MonoDec compensation profile MonoDec and MevaDec assembly



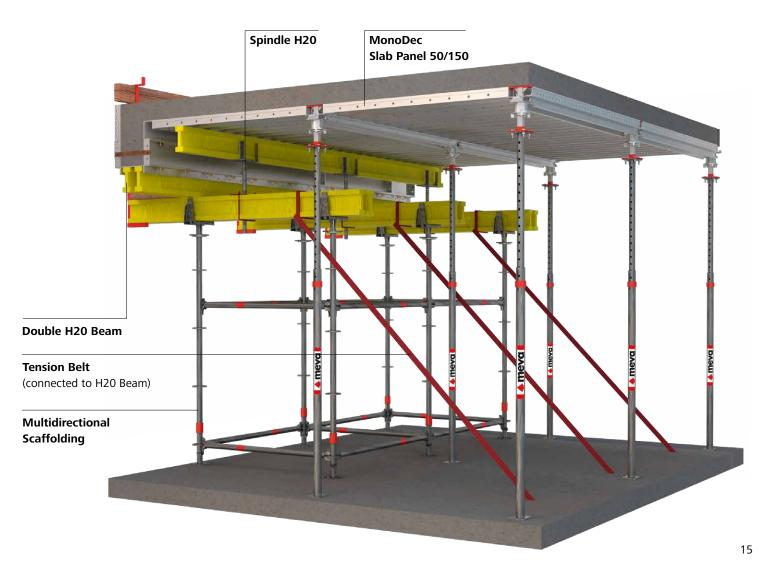


Beams




R.C. Perimeter Beam Assembly with Multidirectional Scaffolding


Easy to combine with other MEVA perimeter beam solutions.







Assembly






Assembly








Assembly





Disassembly

Hit the Wedge Ring of the MonoDec Drop Head with a hammer until it drops approximately 10 cm. Proceed with the next Drop Head until the MonoDec Primary Beam lowers.








Disassembly





▲ meva















Pioneer and trendsetter

More with MEVA

Formwork. Simple. Smart.

A lot of things that are now considered to be standard in the formwork industry were developed by MEVA in Haiterbach. As a trendsetter for the entire industry, we work day in and day out with great élan to make formwork even safer, more efficient and easier to use for the end user. For us, the excellent quality of our products and technology is a matter of course.

We are independent, family-run and committed to the values of a medium-sized company in everything we do. That is why our customers may rightly expect not only technologically superior products but also comprehensive, personal commitment to projects all around the world.

Complex special formwork or economical standard formwork: Our experience and wide range of products make us a service partner with strong consulting skills, even for the sophisticated challenges construction professionals have to master nowadays.



You can rely on us wherever you are.

With 40 offices on 5 continents, we are on the spot wherever you need us.





MEVA Schalungs-Systeme GmbH

Industriestrasse 5 72221 Haiterbach Germany Tel. +49 7456 692-01 Fax +49 7456 692-66 info@meva.net

www.meva.net

Headquarters (Germany)

MEVA Schalungs-Systeme GmbH Industriestrasse 5 72221 Haiterbach Tel. +49 7456 692-01 Fax +49 7456 692-66

ax +49 /456 692

info@meva.net www.meva.net

Subsidiaries/international bases

AE-Dubai Tel. +971 4 8042200 LATAM latam@meva.net LU-Rodange AT-Pfaffstätten Tel. +352 20 283747 Tel. +43 2252 20900-0 Tel. +61 8 82634377 Tel. +212 684-602243 AU-Adelaide MA-Casablanca BE-Landen Tel. +32 11 717040 MY-Perak Tel. +60 12 5209337 BH-Riffa Tel. +973 3322 4290 Tel. +31 182 570770 NL-Gouda CA-Toronto Tel. +1 416 8565560 NO-Oslo Tel. +47 67 154200 CH-Seon Tel. +41 62 7697100 PA-Panama City Tel. +507 2372222 DK-Holbæk Tel. +45 56 311855 PH-Manila Tel. +63 998 5416975 FR-Sarreguemines Tel. +33 387 959938 QA-Doha Tel. +974 4006 8485 Tel. +65 67354459 GB-Tamworth Tel. +44 1827 60217 SG-Singapore **HU-Budapest** Tel. +36 1 2722222 **US-Springfield** Tel. +1 937 3280022 IN-Mumbai Tel. +91 22 27563430